## **Monolithic Amplifier**

DC-2 GHz

#### **Product Features**

- · Wideband, DC to 2 GHz
- High gain, 22 dB typ. at 0.1 GHz
- Low noise figure, 3.0 dB typ.
- Cascadable
- · Aqueous washable

# MAR-6+

CASE STYLE: VV105 PRICE: \$1.16 ea. QTY. (30)

### + RoHS compliant in accordance with EU Directive (2002/95/EC)

The +Suffix has been added in order to identify RoHS Compliance. See our web site for RoHS Compliance methodologies and qualifications.

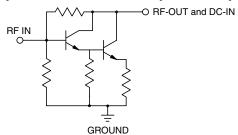
#### **Typical Applications**

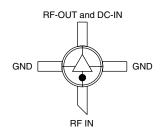
- Cellular
- PCN instrumentation

#### **General Description**

MAR-6+ (RoHS compliant) is a wideband amplifier offering high dynamic range. It has repeatable performance from lot to lot. It is enclosed in a Micro-X package. MAR-6+ uses Darlington configuration and is fabricated using silicon technology. Expected MTBF is 2,200 years at 85°C case temperature.

#### simplified schematic and pin description





Function	Pin Number	Description
RF IN	1	RF input pin. This pin requires the use of an external DC blocking capacitor chosen for the frequency of operation.
RF-OUT and DC-IN	3	RF output and bias pin. DC voltage is present on this pin; therefore a DC blocking capacitor is necessary for proper operation. An RF choke is needed to feed DC bias without loss of RF signal due to the bias connection, as shown in "Recommended Application Circuit".
GND	2,4	Connections to ground. Use via holes as shown in "Suggested Layout for PCB Design" to reduce ground path inductance for best performance.





#### Electrical Specifications at 25°C and 16mA, unless noted

Parameter		Min.	Typ. <sup>3</sup>	Max.	Units
Frequency Range*		DC		2	GHz
Gain	f=0.1 GHz		22		dB
	f=1 GHz		20		
	f=2 GHz	15²	17		
Input Return Loss	f=DC to 2 GHz		21		dB
Output Return Loss	f=DC to 2 GHz		17.5		dB
Output Power @ 1 dB compression	f=0.5 GHz		+3.0		dBm
Output IP3	f=0.5 GHz		+14.5		dBm
Noise Figure	f=0.5 GHz		3.0		dB
Recommended Device Operating Current			16		mA
Device Operating Voltage			3.5		V
Thermal Resistance, junction-to-case <sup>1</sup>			241		°C/W

<sup>\*</sup>Guaranteed specification DC-2 GHz. Low frequency cut off determined by external coupling capacitors.

#### **Absolute Maximum Ratings**

Parameter	Ratings	
Operating Temperature	-40°C to 85°C	
Storage Temperature	-55°C to 100°C	
Operating Current	50mA	
Power Dissipation	200mW	
Input Power	13dBm	

Note: Permanent damage may occur if any of these limits are exceeded. These ratings are not intended for continuous normal operation.

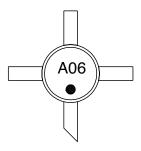
'Case is defined as ground leads.





<sup>&</sup>lt;sup>2</sup>Full temperature range.
<sup>3</sup>Based on test data of Model MAR-6SM+ (Case Style WW107).

#### **Product Marking**



#### **Additional Detailed Technical Information**

Additional information is available on our web site. To access this information enter the model number on our web site home page.

Performance data, graphs, s-parameter data set (.zip file)

Case Style: VV105

Plastic micro-x, .085 body diameter, lead finish: tin/silver/nickel

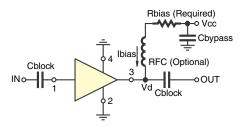
Tape & Reel: F20

Suggested Layout for PCB Design: PL-262

Evaluation Board: TB-432-6+

**Environmental Ratings: ENV08T3** 

#### **Recommended Application Circuit**



Test Board includes case, connectors, and components (in bold) soldered to PCB

R BIAS				
Vcc	"1%" Res. Values (ohms for Optimum Biasing			
6	154			
7	215			
8	280			
9	340			
10	402			
11	464			
12	536			
13	590			
14	665			





#### **ESD Rating**

Human Body Model (HBM): Class 1C (1000v to < 2000v) in accordance with ANSI/ESD STM 5.1 - 2001

Machine Model (MM): Class M1 ( < 100 v) in accordance with ANSI/ESD STM 5.2 - 1999

#### **MSL Rating**

Moisture Sensitivity: MSL1 in accordance with IPC/JEDEC J-STD-020C

No.	Test Required	Condition	Standard	Quantity
1	Visual Inspection	Low Power Microscope Magnification 40x	MIP-IN-0003 (MCT spec)	45 units
2	Electrical Test	Room Temperature	SCD (MCL spec)	45 units
3	SAM Analysis	Less than 10% growth in term of delamination	J-Std-020C (Jedec Standard)	45 units
4	Moisture Sensitivity Level 1	Bake at 125°C for 24 hours Soak at 85°C/85%RH for 168 hours Reflow 3 cycles at 260°C peak	J-Std-020C (Jedec Standard)	45 units

#### **MSL Test Flow Chart**

